

# PERMABOND® TA4620

# Toughened Acrylic Adhesive

Provisional Technical Datasheet

### Features & Benefits

- Adhesion to a wide variety of substrates
- Full cure at room temperature
- Bonds polyolefins
- No primer required
- Good impact strength
- Good chemical resistance

### Description

**PERMABOND® TA4620** is a 2-part, 1:1 toughened acrylic adhesive. It has been developed to bond low surface energy plastics such as polypropylene and polyethylene – with no primer or surface treatment required. It can also be used to bond a wide variety of other materials such as metals and composite materials and is ideal for bonding dissimilar surfaces.

### **Physical Properties of Uncured Adhesive**

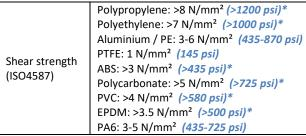
	TA4620 A	ТА4620 В
Chemical composition	Methacrylate	Methacrylate
Colour	Off-white	Almost colourless
Mixed colour	Off-white	
Viscosity @ 25°C	150,000-400,000 mPa.s <i>(cP)</i> Thixo paste	20,000-30,000 mPa.s ( <i>cP</i> )
Specific gravity	1.0	1.0

# **Typical Curing Properties**

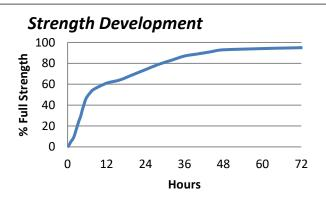
Permabond TA4620

Ratio of use	1:1	
Maximum gap fill (NB: Contains microparticles to control gap)	1.0 mm <i>(0.04 in)</i>	
Pot life (2g+2g) @23°C	10-14 minutes	
Fixture time (0.1 N/mm <sup>2</sup> shear strength is achieved) @23°C	20-25 minutes	
Handling time (0.3 N/mm <sup>2</sup> shear strength is achieved) @23°C	60-90 minutes	
Working strength @23°C	24-72 hours	
Full cure @23°C	7 days	

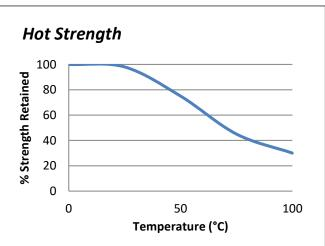
# Typical Performance of Cured Adhesive



\*substrate failure observed



Graph shows typical strength development of bonded components at 23°C. Curing at higher or lower temperatures may affect cure speed.



Fully cured lap shear specimens conditioned to pull temperature for 30 minutes before testing at temperature.

TA4620 can withstand higher temperatures for brief periods (such as for paint baking and wave soldering processes) providing the joint is not unduly stressed. The minimum temperature the cured adhesive can be exposed to is -55°C depending on the materials being bonded.

Page

The information given and the recommendations made herein are based on our research and are believed to be accurate but no guarantee of their accuracy is made. In every case we urge and recommend that purchasers before using any product in full-scale production make their own tests to determine to their own satisfaction whether the product is of acceptable quality and is suitable for their particular purpose under their own operating conditions. THE PRODUCTS DISCLOSED HEREIN ARE SOLD WITHOUT ANY WARRANTY AS TO MERCHANTABILITY OR FITNESS FOR A PARTICULAR PURPOSE OR ANY OTHER WARRANTY, EXPRESS OR IMPLIED.

No representative of ours has any authority to waive or change the foregoing provisions but, subject to such provisions, our engineers are available to assist purchasers in adapting our products to their needs and to the circumstances prevailing in their business. Nothing contained herein shall be construed to imply the non-existence of any relevant patents or to constitute a permission, inducement or recommendation to practice any invention covered by any patent, without authority from the owner of this patent. We also expect purchasers to use our products in accordance with the guiding principles of the Chemical Manufacturers Association's Responsible Care® program.

09 December 2019

Global TDS Revision 8

## Additional Information

This product is not recommended for use in contact with strong oxidizing materials. This product may affect some thermoplastics and users must check compatibility of the product with such substrates.

Information regarding the safe handling of this material may be obtained from the safety data sheet (SDS). Users are reminded that all materials, whether innocuous or not, should be handled in accordance with the principles of good industrial hygiene.

This Technical Datasheet (TDS) offers guideline information and does not constitute a specification.

### Surface Preparation

Surfaces should be clean, dry and grease-free before applying the adhesive. Polyolefin surfaces may have traces of mold release agent present – wipe with isopropanol (IPA) solvent and allow to fully evaporate before bonding. If bonding to metal: some metals such as aluminium, copper and its alloys will benefit from light abrasion with emery cloth (or similar) to remove the oxide layer.

### **Directions for Use**

- 1) Surfaces must be clean, dry and grease-free prior to bonding.
- 2) Apply a thin bead of adhesive pre-mixed through a static mixer nozzle.
- 3) Assemble components and clamp.
- Maintain pressure until handling strength is achieved. The time required will vary according to the joint design and surfaces being bonded.
- 5) Allow 7 days for adhesive to fully cure.

NB: Adhesive outside of a closed joint (i.e. excess material) will cure more slowly and feel soft due to air contact. Adhesive inside the joint will cure solid.

### Video Links

Permabond TA4620

Surface preparation: https://youtu.be/8CMOMP7hXjU

Structural acrylic directions for use: https://youtu.be/YVeKBCVVhYo





### **Other Products Available**

#### Anaerobics

Thread lockers
 Thread sealants
 Gasket makers
 Sealants / retainers

#### **Cyanoacrylates**

Instant adhesives

 For rapid bonding of metals, plastics, rubber and many other materials

#### **Epoxies**

- Two-part room temperature cure adhesives
  Single-part heat cure adhesives
- Modified Technology (MT) flexible grades available

#### **MS-Polymers**

Single-part, moisture-curing, flexible sealants

#### Polyurethanes

Two-part room temperature curing adhesives

#### **Toughened Acrylics**

Rapid curing, high strength structural adhesives

#### **UV Light Cured Adhesives**

- Glass / plastic bonding
  - Optically clear
  - Non-yellowing

### Storage & Handling

09 December 2019

Storage Temperature	2 to 7°C <b>(35 to 45°F)</b>

This product may separate slightly – in this instance, invert container to re-disperse.

www.permabond.com • UK: 0800 975 9800 • General Enquiries: +44 (0)1962 711661 • US: 732-868-1372 • Asia: + 86 21 5773 4913 info.europe@permabond.com info.americas@permabond.com info.asia@permabond.com

Page 2/2

The information given and the recommendations made herein are based on our research and are believed to be accurate but no guarantee of their accuracy is made. In every case we urge and recommend that purchasers before using any product in full-scale production make their own tests to determine to their own satisfaction whether the product is of acceptable quality and is suitable for their particular purpose under their own operating conditions. THE PRODUCTS DISCLOSED HEREIN ARE SOLD WITHOUT ANY WARRANTY AS TO MERCHANTABILITY OR FITNESS FOR A PARTICULAR PURPOSE OR ANY OTHER WARRANTY, EXPRESS OR IMPLIED.

No representative of ours has any authority to waive or change the foregoing provisions but, subject to such provisions, our engineers are available to assist purchasers in adapting our products to their needs and to the circumstances prevailing in their business. Nothing contained herein shall be construed to imply the non-existence of any relevant patents or to constitute a permission, inducement or recommendation to practice any invention covered by any patent, without authority from the owner of this patent. We also expect purchasers to use our products in accordance with the guiding principles of the Chemical Manufacturers Association's Responsible Care® program.

Global TDS Revision 8